

Habtiat, Environment & Ecosystem Worksheets

Nar	ne.		Coloring Page Illustrate a Passage: animal and plant relationships				
		e passage. V picture abou		ssing words. U	se the word	box to he	elp you.
		pollen	seeds	depend	flower	bee	
Α		likes to	drink nec	tar from a_			. While the
							pee carries the
pollen t	o anotl	her flower	and drops	it. This flowe	er starts to r	make	
which g	row int	o new plar	nts. The be	ee and the fl	ower		




on each other to live!

Food Webs

Read a clue. Put the number of the clue next to the answer in the word box. Circle the word in the puzzle.

Clues

- I. Plants need nutrients from ____.
- **2.** Plants use the energy of ____ to make food.
- **3.** Population is the total number of a kind of ____ in an area.
- **4.** A plant is called a ____ because it makes food.
- **5.** An animal is called a ____ because it eats plants, animals, or both.
- **6.** Animals do not make their own____.
- **7.** All living things are part of a food _____.
- **8.** Worms and ___ are decomposers.




Word Box _____ producer _____ insects ____ consumer ____ food ____ sunlight ____ soil ____ animal ____ web

j	р	r	0	d	u	С	е	r
k	V	S	b	h	q	0	y	a
d	i	o	X	С	V	n	k	f
a	n	i	m p	а	I	s	Z	0
j	S		р	b	h	u	t	0
W	е	m	У	V	j	m	р	d
u	С	f	i	0	W	е	b	q
k	t	X	f	i	У	r	С	g
Z	s	u	n	I	i	g	h	t

Answer Key I. soil 2. sunlight 3. animal 4. producer 5. consumer 6. food 7. web 8. insects

ecosystems

Read a clue. Put the number of the clue next to the answer in the word box. Circle the word in the puzzle.



Clues

- **I.** ____ things in an ecosystem include animals and plants.
- 2. ____ things in an ecosystem include water, dirt, and air.
- **3.** All of the living and nonliving things in an environment make an ...
- **4.** All of one kind of living thing that lives in an area is called a _____.
- **5.** All of the populations of living things in an area make a _____.
- **6.** The living and nonliving things in an ecosystem are _____.

Answer Key I. living 2. nonliving 3. ecosystem 4. population 5. community 6. connected


Word Box

population	l living	connected
ecosystem	nonliving	community


						$\left(egin{array}{c} \egin{array}{c} arr$			
С	0	m	m	u	n	i	t	У	0
						v			
S	u	d	C	0	Z	i	S	f	n
						n			
S	a	р	k	r	V	$iggl(\mathbf{g}iggr)$	X	h	С
t	t	f	Z	b	i	m	у	p	t
е	i	j	у	f	n	а	b	r	е
m	0	Z	h	w	g	k	t	е	d
W	n	0	n	ı	i	V	i	n	g

Look at the picture of a forest. Draw one more of each:

nonliving thing
 producer
 consumer
 decomposer
 Then color the picture.




Draw a picture. Shows how one animal depends on a plant or another animal. Write a sentence about your picture.



Name_____

Think of a question you could ask about what you see in the picture, and write it down.



Teaching Tip: Help the child to write a sentence about the picture, using a noun, verb, and a describing word. Children who are not yet able to write words can dictate the sentence(s) to a parent or teacher.




Write a sentence about the picture you see.



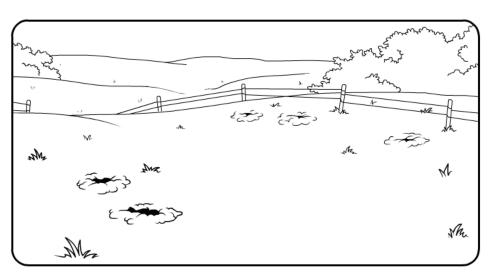
Teaching Tip: Help the child to write a sentence about the picture. Children who are not yet able to write sentences can dictate sentence(s) to a parent or teacher.



Look at the picture of each habitat. Draw an animal that lives there.



Arctic Tundra



Prairie Grassland

ABC mouse.com®

Deciduous Forest

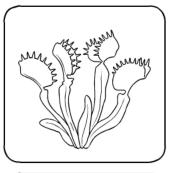


Ocean

Habitats: plants

Read about the plant in the picture. Find the name of the habitat that matches it.

I.



The venus flytrap needs a warm, rainy habitat.

A. desert

2.



This kind of palm tree needs a habitat that is next to the ocean.

B. tropical rainforest


3.



The bearberry needs a cold, dry habitat.

C. beach

4.



This cactus needs a hot, dry habitat.

D. prairie

5.



This blazing star needs a grassy habitat.

E. Arctic tundra

Answer Key I.B 2.C 3.E 4.A 5.D

Habitats

Read a clue. Put the number of the clue next to the answer in the word box. Circle the word in the puzzle. The first one has been done for you.

Clues

- I. This is covered in tall grass.
- 2. American crocodiles live here.
- 3. A reef can be made of these tiny animals.
- 4. An ocean beach may have this kind of pool.
- 5. This animal lives on a prairie.

- 6. This rocky place gets very little rain.
- 7. A camel lives in this kind of desert.
- 8. A bighorn sheep lives on this.
- 9. White-tailed deer live here.
- 10. This large parrot lives in a tropical rainforest.

Word B	ox							
maca				bison wetland				tain
m	а	С	а	W	р	h	S	
^	£	_	r		•	+		

 0
 1
 0
 1
 e
 s
 1
 a

 u
 g
 r
 b
 t
 k
 i
 v

 n
 w
 a
 i
 l
 j
 d
 a

 t
 q
 l
 s
 a
 b
 e
 n


 a
 i
 s
 o
 n
 z
 v
 n


 i
 s
 a
 n
 d
 y
 x
 a

10. тасам	forest	8. moutain	7. sandy	6. desert	
nosid .2	əbit.⊬	3. corals	2. wetland	l. savanna	Answer Key


How People Change Their Environment

Look at the pictures of this city a long time ago and today. Write about how the environment has changed. Then color the pictures.






Find these mountain animals hidden in the picture.



Name____


Write a sentence about the picture you see.



Teaching Tip: Help the child to write a sentence about the picture. Children who are able to write words but not sentences can dictate the sentence(s) to a parent or teacher.




Write a sentence about the picture you see.



Teaching Tip: Help the child to write a sentence about the picture. Children who are not yet able to write sentences can dictate sentence(s) to a parent or teacher.




Find these rocky desert animals hidden in the picture!



Name____

Write a sentence about the picture you see.



Teaching Tip: Help the child to write a sentence about the picture. Children who are not yet able to write sentences can dictate sentence(s) to a parent or teacher.



Find these savanna animals hidden in the picture.

