

3x3 Easter Bingo Sheets



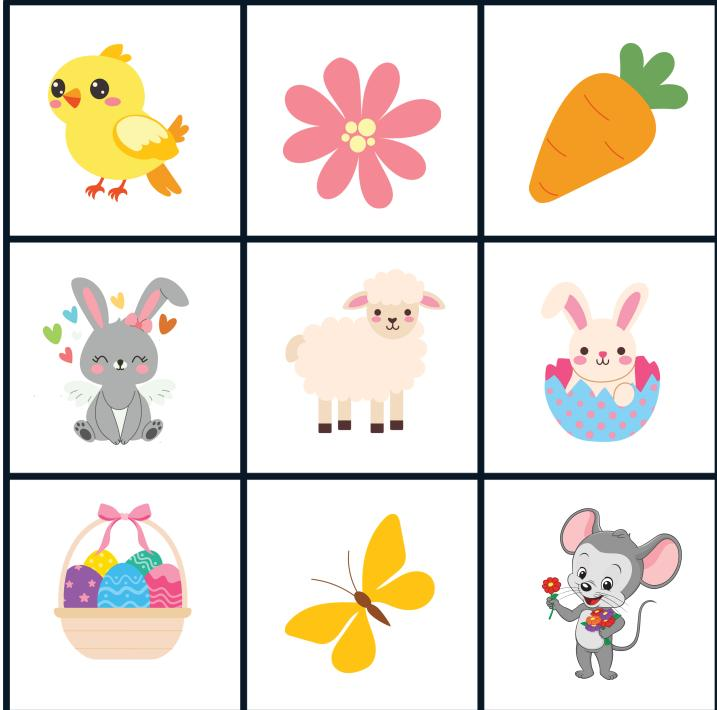
EASTER

Bingo Instructions

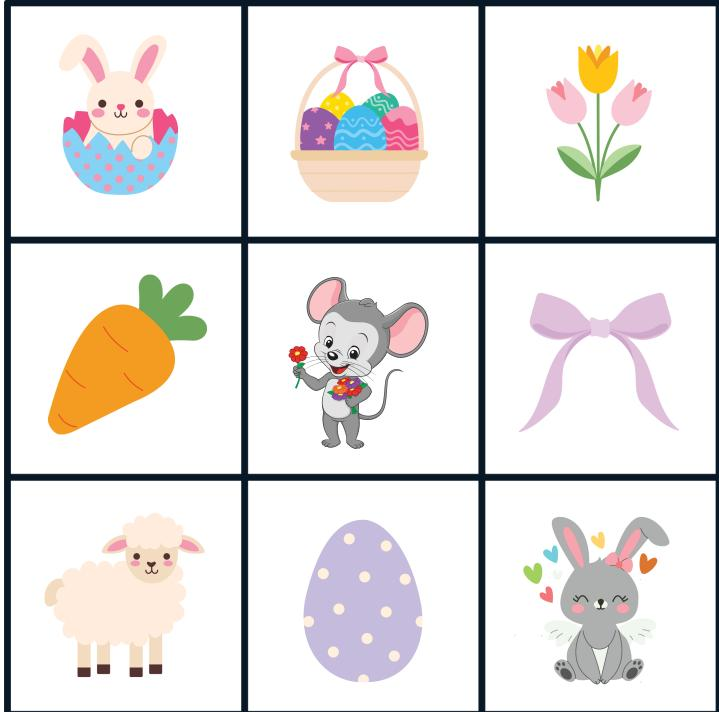
- * Give each child playing a different bingo card.
- * Cut up the squares on this sheet and place into a bag.
- * Draw images from the bag.
- * Have each child mark the image on their sheet.
- * The first player to get 3 in a row calls out BINGO!

































© Age of Learning, Inc. All rights reserved. Do not remove or alter this legal notice. This ABCmouse.com printable may be reproduced for home or educational, noncommercial purposes only.